

TLIF

Transforaminal Lumbar Interbody Fusion







TLIF

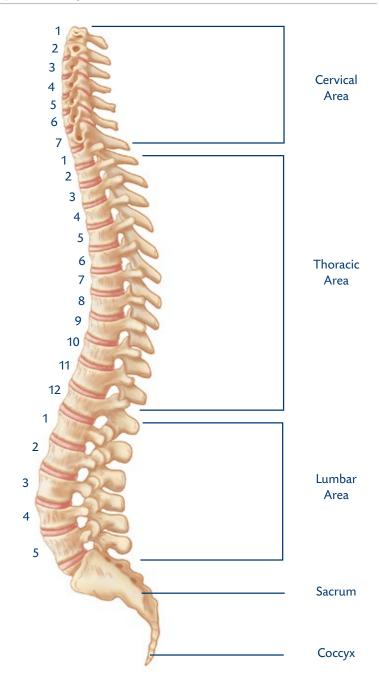
Table of Contents

Anatomy of the Spine	. 2
General Conditions of the Spine	. 4
TLIF Procedure	. 7
Postoperative Expectations	. 8

The decision to receive medical treatment is individualized to the patient and the patient's symptoms. The information presented within this brochure may not apply to your condition, treatment or its outcome, as surgical techniques vary and complications can occur. It is important to discuss the viability of this procedure with your physician to decide whether this treatment option is right for you.

This brochure is intended to be an educational resource only and is not meant to replace a conversation between a patient and their physician or member of their health care team. Please consult your physician for a complete list of indications, precautions, clinical results and other important medical information that pertains to this procedure.

Anatomy of the Spine



Anatomy of the Spine

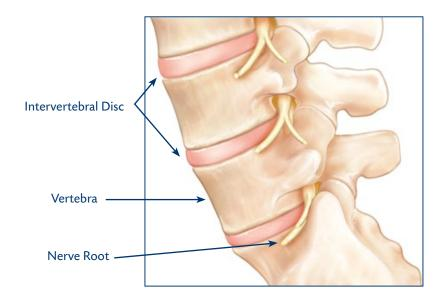
The spine is made up of vertebrae and is divided into 3 main sections:

- Cervical (7 vertebrae)
- Thoracic (12 vertebrae)
- Lumbar (5 vertebrae)

Below the lumbar spine is the sacrum which is comprised of 5 fused vertebrae. At the end of the spine is the coccyx, or the tailbone.

The vertebrae bear the weight of the upper body and provide points of attachment for muscles and ligaments. It also protects the spinal canal and provides exit points for spinal nerves.

The individual vertebrae are separated by intervertebral discs, which act as cushions or shock absorbers between the vertebral bodies.



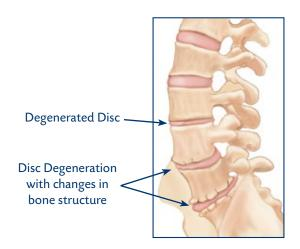
General Conditions of the Lumbar Spine

What is Degenerative Disc Disease?

Degenerative changes in the spine may cause instability and pain in your back. Degenerative Disc Disease (DDD) involves the intervertebral disc and is part of the natural aging process. DDD can also result from torsional (twisting) injury to the lower back.



In the normal spine, your discs act as a cushion between vertebrae. Over time the discs can lose flexibility, elasticity, and height. When this happens, they lose their shock absorbing characteristics and can lead to abnormal motion or alignment of the spine, which may result in pain.



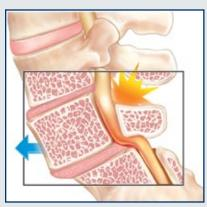
Symptoms include pain or numbness in the back or legs. This pain may increase with activities that involve sitting for extended periods, bending or twisting.

What is Spondylolisthesis?

Spondylolisthesis is a condition in which one of the vertebrae slips forward or backward. If left untreated, this can lead to deformity of the spine and narrowing of the spinal canal.



Normal spine segment

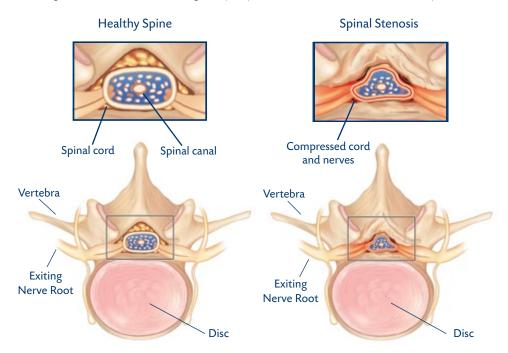


Displaced vertebra causing pressure on nerve

Typical symptoms include low back pain, muscle spasms, thigh or leg pain, and weakness. Interestingly, some patients are asymptomatic and only learn of the disorder after spinal radiographs, such as x-rays.

What is Lumbar Spinal Stenosis?

Spinal stenosis is the narrowing of areas in the spine where nerve roots and the spinal cord must travel. It is most commonly caused by age-related spinal degeneration. This narrowing can put pressure on the nerves and cause pain.



Symptoms often start gradually over time. Pain is likely to be present or worsen when you stand or walk, and lessen or disappear when you sit down or lean forward. Typically, people suffering from lumbar spinal stenosis will experience pain, tingling weakness or numbness that radiates from the lower back into the buttocks and legs.

What is a TLIF?

Transforaminal Lumbar Interbody Fusion (TLIF) is a form of spine surgery in which the lumbar spine is approached through an incision in the back. Fusion is a means of stabilizing the spine by fusing two vertebrae together. The transforaminal approach accesses the disc through the space between the vertebrae.

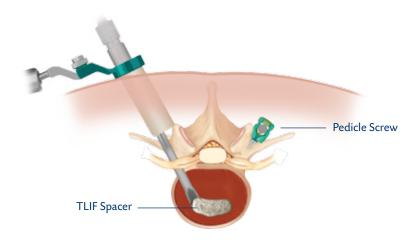
How is a TLIF Performed?

During the surgery the patient lies face down, and the procedure is performed through an incision on the back. The length of the incision depends on how many levels are being treated. First, the surgeon will make an incision in the skin of the back over the vertebra(e) to be treated. In a traditional open TLIF, a 3-6 inch incision is typically required. A small section of the bone and disc are removed to clear a pathway for the interbody spacer.

TLIF Spacer

An interbody spacer is inserted into the disc space to aid in supporting areas between the vertebrae where the disc has been removed. Its function is to stabilize the segment, which improves the overall alignment of the spine. This also provides more room for the nerves. The central chamber and surrounding area is packed with bone graft material to help promote bone growth between two vertebrae. If the fusion is successful, the vertebrae will move as one unit. This may help to reduce future problems at this spinal segment.

A variety of different interbody spacer options are available. Talk to your doctor about which implants and techniques may be best to treat your condition.



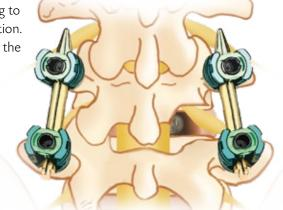
Pedicle Screws and Rods

Pedicle screws and rods are used to hold the spinal

column in place while fusion occurs.

The surgeon uses medical imaging to determine the precise screw location. The screws are then inserted into the vertebrae to be fused. Bone graft may be added along the side of the vertebrae to stimulate fusion. The surgeon will then close the incision and move the patient

into recovery.



What Should I Expect with My Recovery?

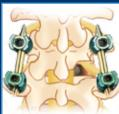
Many patients will notice improvement of some or all of their symptoms and pain from surgery may diminish between 2 to 4 weeks after surgery. However, recovery time varies between patients.

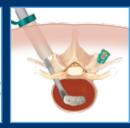
It is the surgeon's goal for the patient to eventually return to his/her pre-operative activities. A positive attitude, reasonable expectations and compliance with your doctor's post-surgery instructions may all contribute to a satisfactory outcome.

Please consult your physician to discuss clinical indications and contraindications for this type of surgery.











Globus Medical Valley Forge Business Center 2560 General Armistead Avenue Audubon, PA 19403 www.globusmedical.com

Life moves us 🗲

©2017 Globus Medical. All rights reserved. Patents pending. Life moves us is a registered trademark of Globus Medical.